

Clinic System by Smart G4 Controls

2019

R.1



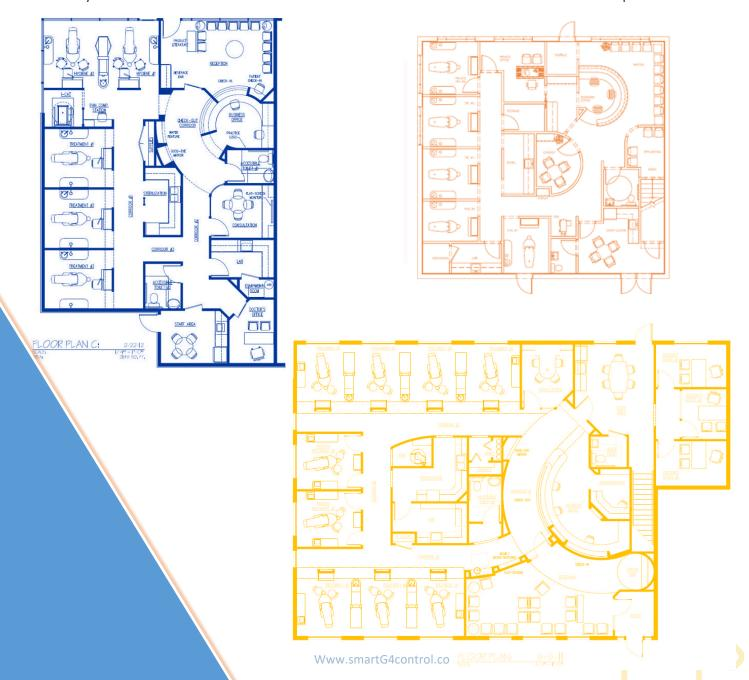
Why Smart Dental Clinic System?

Dental Clinics in western world mainly vary in size, number of doctors and number of chairs.

Mostly, a single dentist would be able to serve as many as 15 chairs provided he has the efficient work flow on demand system.

Smart G4 has designed a system that is customized to fit small to large dental clinic sizes adding maximum efficiency and technological look and feel to the clinic.

Such system would help not only the dentist, but also the administration, nurses and hygienist as well as lab and x-ray to have more efficient and active flow on demand within their dental clinic workspace.



SYSTEM COMPONENTS CLINIC and HYGIENIST

Clinic Number

Ready Means: Next Patient can Enter

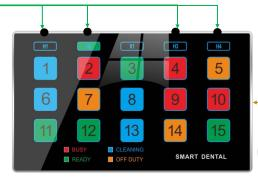
Busy Means: Dr. with patient

Preparing Means: cleaning for next Patient

Off duty Means: That clinic not serving



Status Signage Outside Each clinic Door



Status Signage Inside Each clinic , Admin, Receptionist ++

This display panel has multicolor to display status for up to 4 Hygienists, 1 X-ray, and 15



Status Change Panel for Hygienist

5 Status: Ready, Busy, Cleaning, Waiting Dr. (Blinking), and off Duty



Status Change Panel for Clinic Nurse

4 Status: Ready, Busy, Cleaning, and off Duty



SYSTEM COMPONENTS X-RAY and STAFF/TOILET

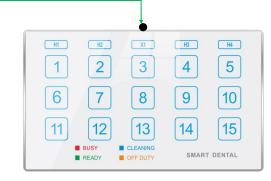
Staff Change Room or Toilet

Occupied Means: Somebody inside

Vacant Means: Any staff may use



Status Signage Outside Toilet/Changing/Staff Door



Status Signage Inside X-RAY Area

This display panel has multicolor to display status for up to 4 Hygienists, 1 X-ray, and 15 Dentist Clinics



Status Change Panel for Hygienist

5 Status: Ready, Busy, Cleaning, Waiting Dr. (Blinking), and off Duty



Status Change Panel for Staff Area

2 Status: Occupied and Vacant





SYSTEM COMPONENTS DISTRIBUTION EXAMPLE

