



















A: DC Power supply

B: HDMI to TV out

C: VGA to PC out

D: LAN1 Port E: LAN2 Port

F: RS-485/323 Communication Port



K: 2USB Ports J: SS USB Ports

I: Audio Out

H: Microphone In

G: Power Button







SMART BOX FUNCTION INTRODUCTION

A: USB 1

E: Audio Out

B: USB 2 C: VGA to PC out G: DC Power Supply

D: LAN

F: Optical Out

D: LAN

A: Audio out

B: Audio in

E: Micro SD slot

C: Wifi/LAN Switch


F: Wifi Antenna

G: Pan Tilt Motors

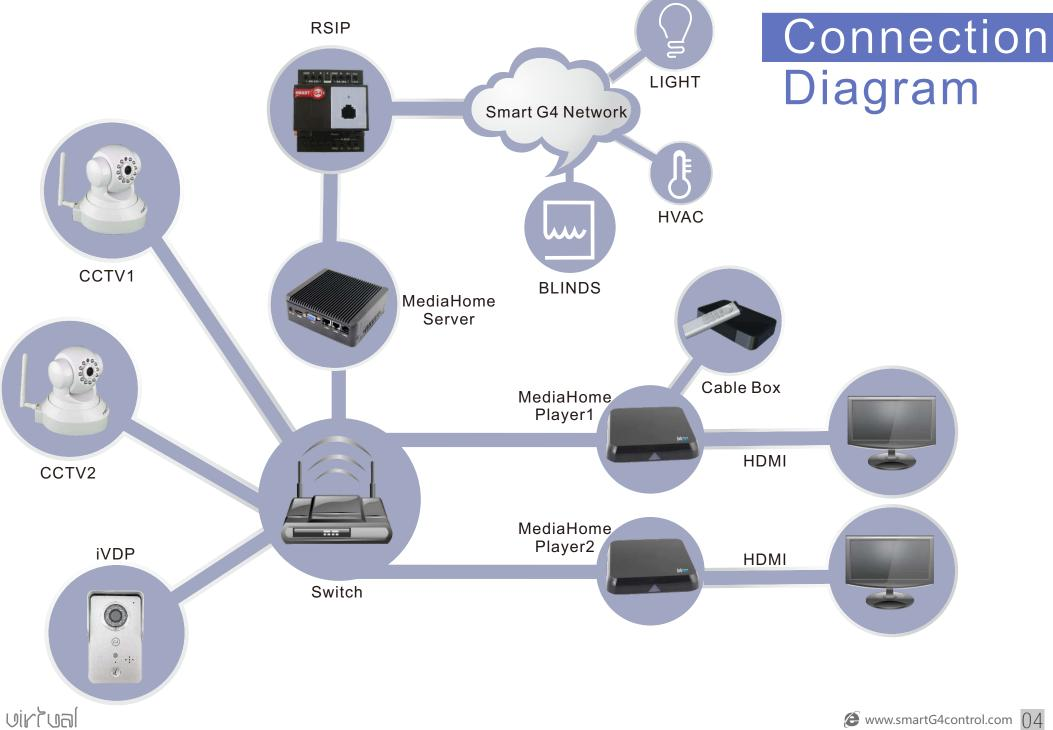
H: IR illuminators

I: CCD Camera & Lens









Link and watch online live television stream




Stream Media from Server Connected Hard Disk Drive, or from online internet media







Listen to your favorite music or online radio broadcasts







Link Your Phone, Pad or PC via DLNA ability to present your mobile content in ease







Simply Insert your USB or Micro SD card to enjoy viewing of all your media contents on TV in ease









Link your Skype USB Camera and enjoy calling and video conferencing with family



Control your room lights, blinds, colors, climate and mood in full ease on your TV & get alerted







Attend to your visitor and communicate or open door lock from the ease of your room on TV direct




Enjoy social media on big screen, connect, chat, share, talk, and more...



check your email, get push notification on messages while watching TV, answer and more



brows on TV big screen, share information and educate your family





Link your favorite shopping website and shop in comfort and ease



Play in teams, online, or between rooms





Install your favorite APPs from online stores



