SMART G4 HOSPITAL DIFFERENCE

We Help the Hospital become Smarter







Every Hospital has these Systems or some

- -Nurse Call In Patient System
- -Emergency Codes
- -Queuing System
- Outpatient System
- -Central Control Unit
- -CCTV Cameras
- -Public Address
- Telecom PABX
- On Call Pager System







Standard Emergency Codes Procedure Vs G4 Smart Codes

- 4 Steps in the Normal System
- 1- When Emergency Nurse Call to Hotline and give code
- 2- Operator Answers and Take the Type of Code to Announce
- 3- Operator Start Over Head
 Paging for the emergency code
 and Area
- 4- Calling Code Blue Team Byty Phone

- 1 Step Only
- 1- When Emergency Nurse Presses the corresponding E.Code Button.
- Automatically: Announce on Paging the Code Type+Area + Call Code blue Team by Voice and Record (logger), Send SMS to Code blue Team.
- Also- When Code Blue Team arrive at C.B area the Response Face Stamp Unit Recognizes and Logs Response Time.



SMS Module

Codes:
BLUE
TRAUMA
PEDRIATRICS
STEMI
STROCK
RRT

EMERGENCY MEDICAL CODES SYSTEM WIRING SL DIAGRAM







Room Door PANEL

SB-6EMC+8T-UN/B





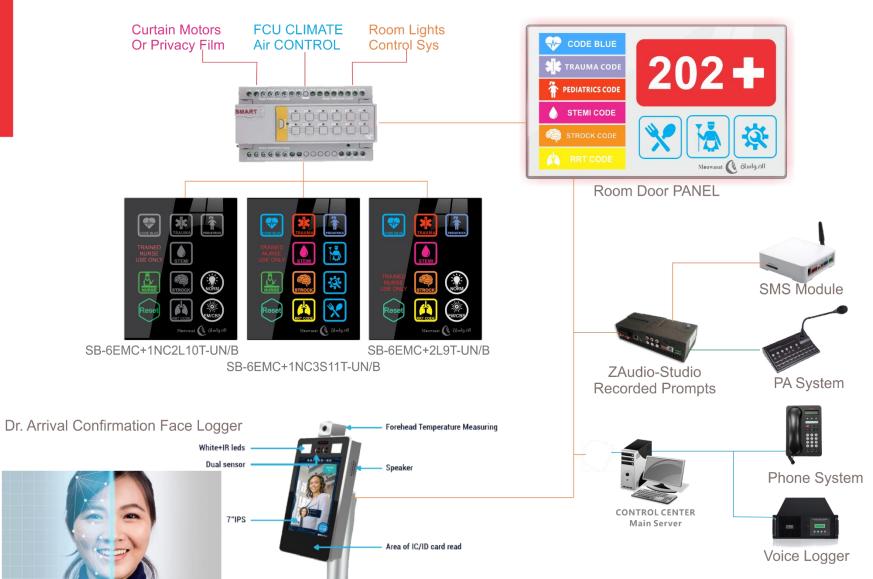
EMERGENCY CODES Also Applys for Inpatient

- 1 Step Only
- 1- When Emergency Nurse Presses the corresponding E.Code Button.
- Smart G4 E.Code System will Automatically: Announce on Paging the Code Type+Area + Call Code blue Team by Voice and Record (logger), Send SMS to Code blue Team.
- Also- When Code Blue Team arrive at C.B area the Response Face Stamp Unit Recognizes and Logs Response Time.
- We Can Add
 - Self Service
 - Lighting HVAC,
 - Curtain Motors
 - and Other Controls



EMERGENCY MEDICAL CODES SYSTEM WIRING SL DIAGRAM







On Call (Non Emergency) G4 Solution

From our vast experience.

Hospitals face the Issue that On Call SP takes longer time to arrive which sometimes cause Patient Complaints

Smart G4 Helps the hospital to Log both: Call Time and Doctor Arrival Face Stamp Log Time .

This Logged Monitoring will accordingly help by:

- Forcing Doctors to comply by the time limits of hospital Non Emergency.
- Increasing Patient Satisfaction,
- and release Nurses Pressure



SP RESPONSE LOGGER SYSTEM

How It Works?

Once ER Calls the SP Response Time of SP is Calculated based on Arrival Face Signature and Time stamp of Call or SMS trigger.















In Patient Standard System Vs. Smart G4 Serf Service System

- Using Smart G4 Self Service System Help Decrease Nurse Qty and Pressure. Nurses will only be used for Medical needs
- All Non-Medical Services will be placed direct and Received Direct by the 3 concerned Department terminals:

Kitchen

- Food
- Drink

Dietitian Receives Patient Name File Number and Room Number This Avoids Sending Wrong (Food/Drink)

House Keeping

- Porter
- Clean Room
- Change Dress
- Change Sheets
- Bill Boy (Checkout Trolly)

Maintenance

- Air Conditioning
- Too Cold
- Television
- Lights Issues
- Plumbing

Sometimes, Emergency Happens Causing Delay for Non-Medical. Self Service Keep Patient Satisfaction Level High



الخدمات الذاتية G4 NCS Difference SELF SERVICES





Hospital management always lack detailed information about why nurse was actually called and when is the mass request traffic, or if all complain about same issues like temperature etc

Since hospitals are considered as comfort zone that depend on service and relief quality, thus it was important to create an advanced smart hospital integral system module to handle nurse call needs in simple and detailed way



It was mandatory to understand the reasons for calling a nurse:

- a- Pain, Cold, Hot, (Comfort reports).
- b- Need to nurse my baby, I need Wheel Chair, I nee Walking assistant, I need to Go to Toilet (Mobility)
- c- i need to change the bed sheet, change my dress, I need to shower.. (Hygiene)
- d- Hungry, Thirsty, i am having a guest need service (Food and Beverage)
- e- i need to take my medicine, i need to see my doctor, We have an emergency (Medical Attention)

SB-NC15TSS-WL/B



Self Service Benefit:

- -Saves Money
- -Improves Service Time
- -Satisfies Patients
- -Decrease Stress off Nurses
- -Improve Hospital Rating
- -Staff Shifts Planning



KITCHEN RATINGS:

- -RECEIVE orders accurately
- -Responds Timely
- -Plans Easily
- -Generate Reports
- -Improve Staff Shift Planning

ENGINEERING RATINGS:

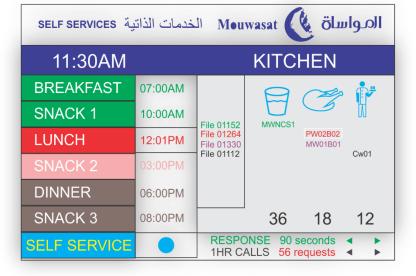
- -RECEIVE Complaints accurately
- -Responds Timely
- -Plans Easily
- -Generate Reports
- -Improve Staff Shift Planning





HOUSEKEEPING RATINGS:

- -RECEIVE Service requests
- -Responds Timely
- -Plans Easily
- -Generate Reports
- -Improve Staff Shift Planning



SELF SERVICES الخدمات الذاتية			المواساة 🎉 Mouwasat		
11:30AM			HOUSE KEEPING		
MW01B01	MW01B01 MWNCS1	ė.	MW01B01	MW01B01 PW02B02	IS0301
3	3	1	6	4	2
SELF SERVICE			RESPONSE 1HR CALLS	78 seconds 19 requests	4 b





SMART BOX





Smart G4 Outpatient System

Our Innovative System That helps in 3 Things:

- Tell the waiting Patient what is happening inside the clinic or Lab:
 - Off Duty / Dr. Not arrive Yet
 - Ready welcome to enter
 - Busy with other Patient / Do not Enter
 - Cleaning and Preparing / Kindly wait
- Know Your Dr. Dynamic Display / Special Lab Packages
 - Gives Information for new Patient/Waiting Patient about the Practition Experience
 - Shows available Packages advertisement
- Advanced Hospital (Techno Look)



Outpatient Smart Clinic G4 with Integrated Signage Board

This Panel Can Be Mounted on Door or Onwall Direct Next to Door as Outpatient Clinic Signage

13" - 35" or custom

Clinic Activity Status Display

CLINIC LABORATORY X-RAY Therapy Pharmacy

> Dynamic Display SP Biography & — Special Packages





Dr. Clinic Panel to Display Clinic Status





Streams Videos, and Streams Slide show and packages



Custom Controls

T Chemistry LAB
Radiology LAB
Haematology LAB
Microbiology LAB
Immunology LAB
Cytology LAB
- and other...



SB-LAB3T-WL/W



SB-LAB3T-WL/B

Lab Occupancy - Outpatient



OCCUPIED VACANT

B03 X-RAY LAB RADIOLOGY

SB-LABDoor-WL/B



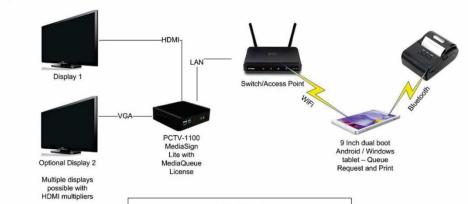
Other Systems We can Provide if needed

- Queuing Systems
- Interactive Kiosks
- Building Facade Lighting and Signage-board Scheduling
- Board Room Paperless meeting system and Conferencing
- Portable Translation Devices
- Infants Secure Tracking System
- Staff 3D Tracking and logging system
- Special Custom Manufacturing Solutions
- Signage Boards, LCD Wall and More

Media Queue - Outpatient EZ Clinic & Lab Queueing System



Complete Package (Tablet, Printer, Q-Serve)
Affordable, expandable, and simple
Fast and easy to Deploy in Minutes
Can connect to 2 types of displays
Can display on multiple screens/areas
browser ready for patient number call





Package Includes it all:

MediaQueue SRV
MediaQueue Licence
Dual Boot Tablet
Token Printer (Option)
Queuing System App and SW
Just link to your Display and Browsers





Outpatient Smart Clinic G4 Interactive Info. Screens and Tables



Hospital Information
Departments
Doctors Biography
Special Visitors
Health Packages
Department Packages
Membership
Videos
and more

Touch to Brows your needs



Wall Type Standing Type Table Type Kiosk Type





What we can do more?

- 1- Building Facade Lighting and Signage-board Scheduling
- 2- Board Room Paperless meeting system and Conferencing
- 3- Portable Translation Devices
- 4- Infants Secure Tracking System
- 5- Staff 3D Tracking and logging system
- 6- Special Custom Manufacturing Solutions
- 7- Signage Boards, LCD Wall and More







Thank You



